



BBM all in one Hybrid Led Solar Light

SL-01-G3(HY)









Hybrid Led Solar Street Light, Light up every night.



IP66 water-proof



Easy Installation

Operating Temp.: -5°C ~+50°C **ALL-IN-ONE** 190lm/W

Storage Temp.: -20℃ ~+50℃

Options ..

CCT 3000K **Beam Angle**

Type II-M(160*80°)

4000K 5000K 5700K

Application

Pathway, Parking lot, Garden, Schools, Residential area, Villas, Resorts, Factories, Landscape, Architectural decorative lighting, Village roads and other places.

Specifications

Item	SL50W-01-G3(HY)	SL90W-01-G3(HY)	SL120W-01-G3(HY)			
Solar Panel	50W/18V	90W/18V	120W/18V			
Solar Cell	High Efficiency Monocrystalline Silicon					
Lithium Battery	18AH/12.8V	30AH/12.8V	42AH/12.8V			
Effi.	190Lm/W					
Lamp Power	30W	50W	70W			
LED Driver	Input : 100-277VAC Output : 12VDC (Constant)					
Solar Power Change to Mains Power	When Battery Voltage < 10.4V (Battery Nominal Voltage is 12.8V)					
Led	SMD5050					
CRI	>70					
Beam Angle	Type II-M(160*80°)					
Controller	Solar Charge Controller with LED Driver					
Weight	20.5kg(45.2lbs)	27.5kg(60.6lbs)	37.0kg(81.6lbs)			
Pole top diameter	Ø60-78mm					
Mounting height	5~15m					
Installation space	10~30m					

Lighting Modes Options

Option 1:

At night, T1:100%-9hr, T2:100%-6hr.

For example, when the led solar panel street light turn-on at 6:00 pm,

T1: 100%-9hr on 6:00pm-3:00am, T2: 100%-6hr on 3:00am-dawn,

Sensing Lighting Modes Options

Option 1:

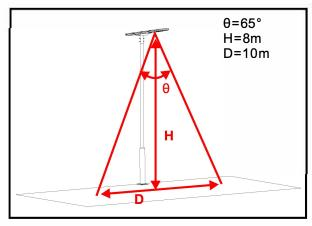
At night, Light on 100% if motion detected, Stand-by period 60 seconds, Light on 10% if no motion detected.

For example, when the led solar panel street light turn-on at 6:00 pm, 6:00 pm - dawn (Light on 100% if motion detected, Stand-by period 60 seconds, Light on 10% if no motion detected).

Remarks: The street lights' turn-on time depends on the clients' local time(Turn-on Light Level: <20lux).

Customized modes available.


Sensing Range



SL-01-G3(HY)

BBM all in one Hybrid Led Solar Light

Photometry

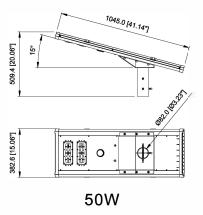


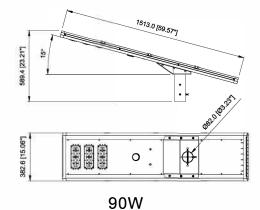


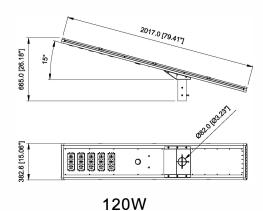




Dimensions(mm)








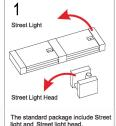
Model Options

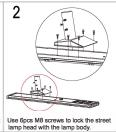




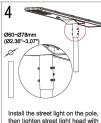


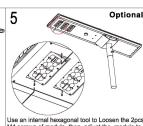
Installation and use

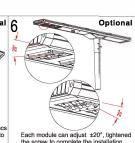












Packing Spec

Item	Вох			Carton		
	Measurement(mm)	Gross weight	Pcs/box	Measurement(mm)	Gross weight	Pcs/box
SL50W-01-G3(HY)	Solar Lamp : L1140*W485*H160	15.0kg(33.1lbs)	1	1	/	/
	Street Light Head : L400*W345*H320	7.20kg(15.9lbs)	1	1	1	/
SL90W-01-G3(HY)	Solar Lamp : L1610*W485*H160	22.9kg(50.5lbs)	1	1	1	/
	Street Light Head : L400*W345*H320	7.20kg(15.9lbs)	1	1	. /	. /
SL120W-01-G3(HY)	Solar Lamp : L2115*W485*H160	33.4kg(73.6lbs)	1	1	1	1
	Street Light Head : L400*W345*H320	7.20kg(15.9lbs)	1	1	/	/